Quiltmaker
The Quilts You Want to Make—We Show You How

Flying Geese Foundations

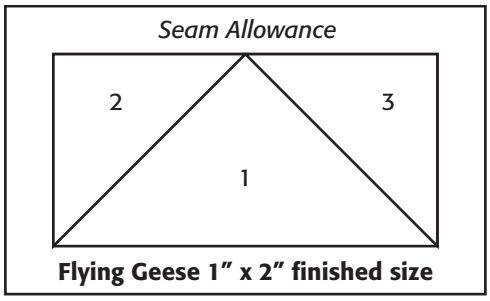

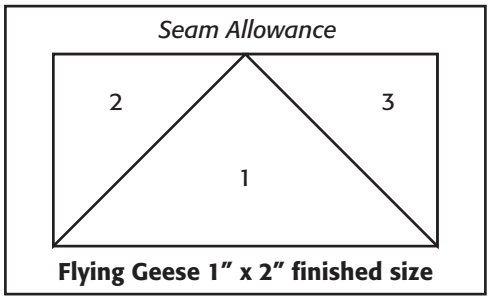

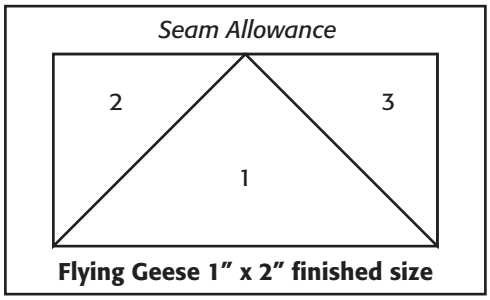

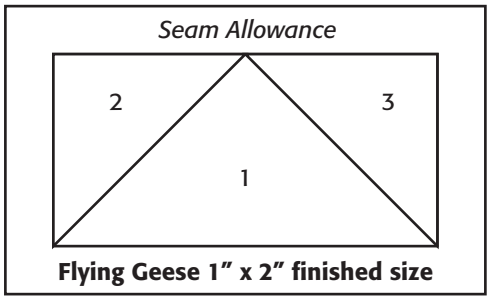

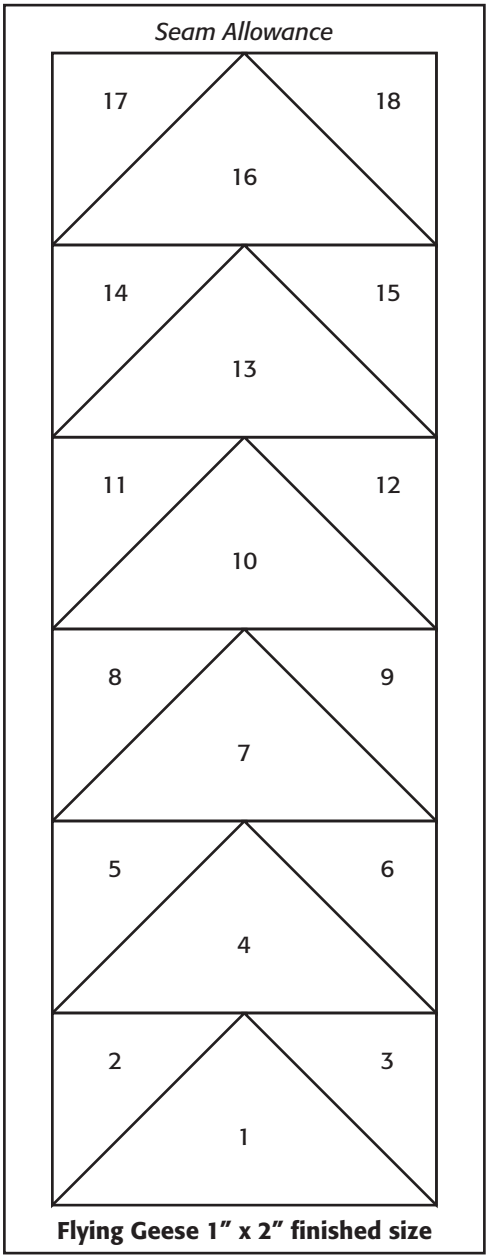

Patterns are the reverse of the finished block.

Pattern should measure 2½" across including seam allowances.

This line should measure 2".
If it does not, check the printer settings to make sure there is no page scaling—print the page at 100% or actual size.

Copyright © 2012 Creative Crafts Group, LLC.
All rights reserved.

Visit our website	The Quiltmaker Blog	Kits, Digital Issues, Books	Facebook
quiltmaker.com Subscribe to Quiltmaker magazine Subscribe to Quilty News	**quiltmaker.com/ quiltypleasures**	**shopquiltmaker.com**	**facebook.com/ QuiltmakerMag**

Quiltmaker
The Quilts You Want to Make—We Show You How

Flying Geese Foundations

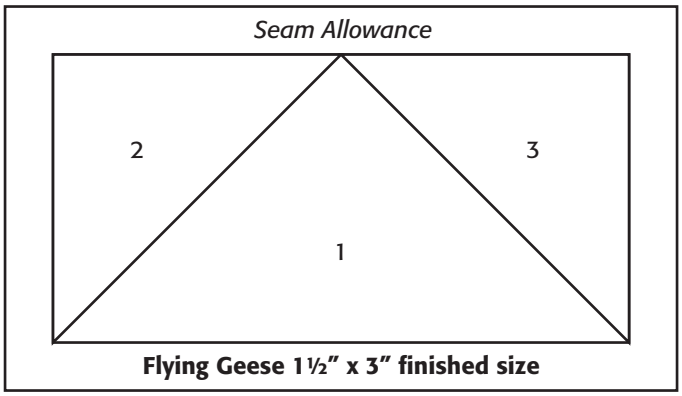

Flying Geese 1½" x 3" finished size

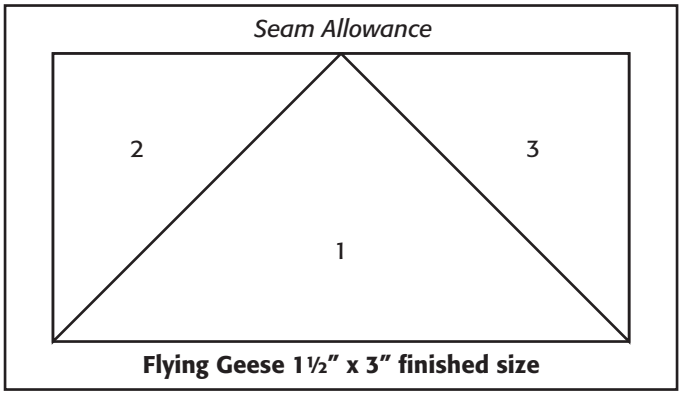

Flying Geese 1½" x 3" finished size

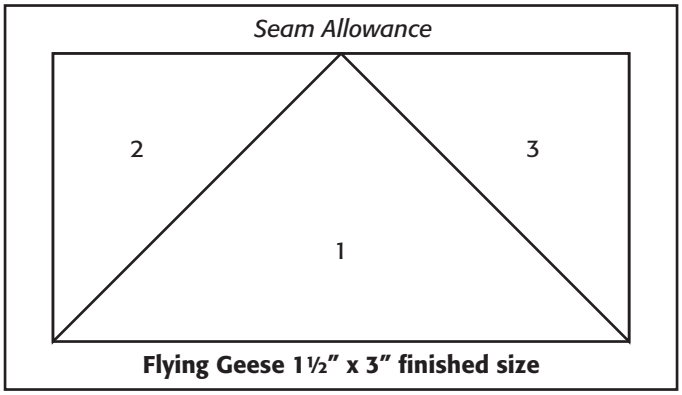

Flying Geese 1½" x 3" finished size

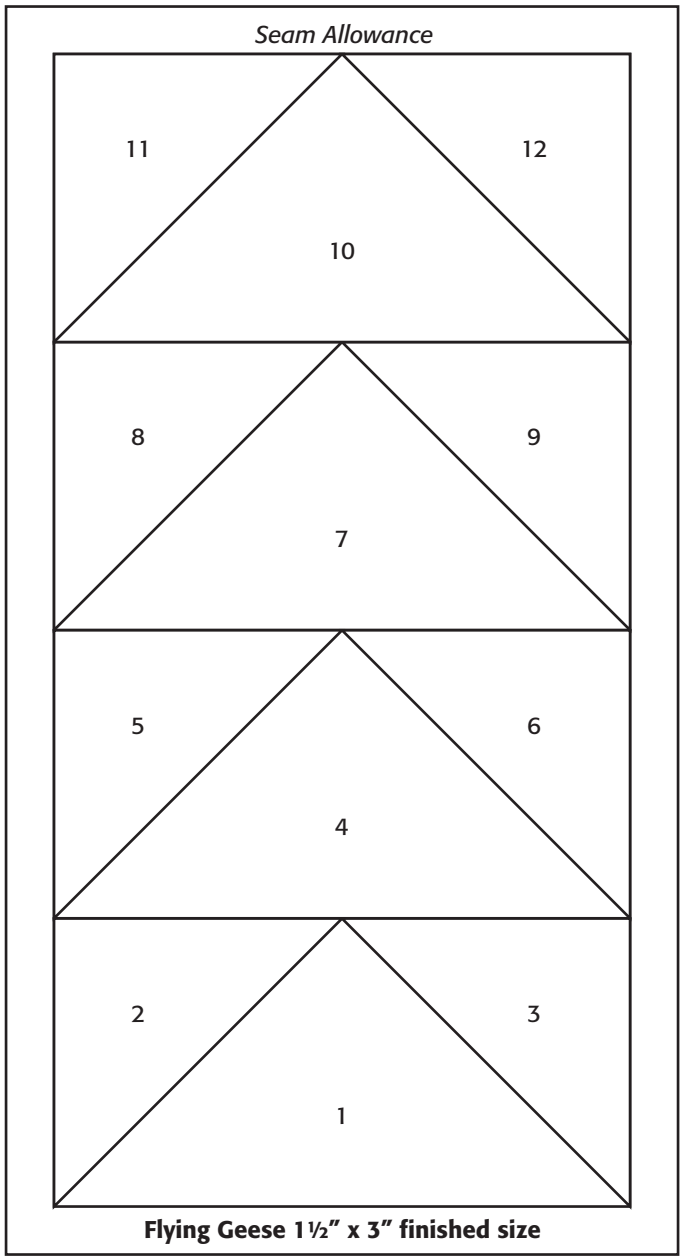

Flying Geese 1½" x 3" finished size

Patterns are the reverse of the finished block.

Pattern should measure 3½" across including seam allowances.

This line should measure 2".
If it does not, check the printer settings to make sure there is no page scaling—print the page at 100% or actual size.

Copyright © 2012 Creative Crafts Group, LLC.
All rights reserved.

Visit our website
quiltmaker.com
Subscribe to Quiltmaker magazine
Subscribe to Quilty News

The Quiltmaker Blog
quiltmaker.com/quiltypleasures

Kits, Digital Issues, Books
shopquiltmaker.com

Facebook
facebook.com/QuiltmakerMag

Quiltmaker
The Quilts You Want to Make—We Show You How

Flying Geese Foundations

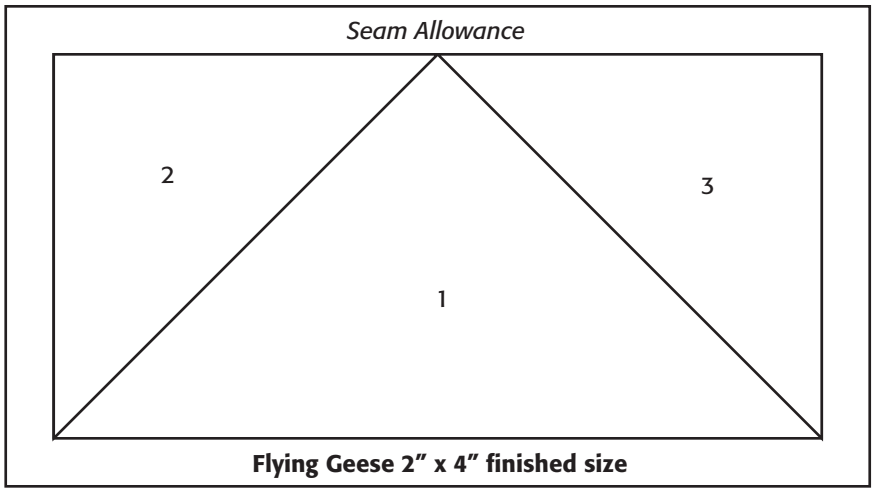

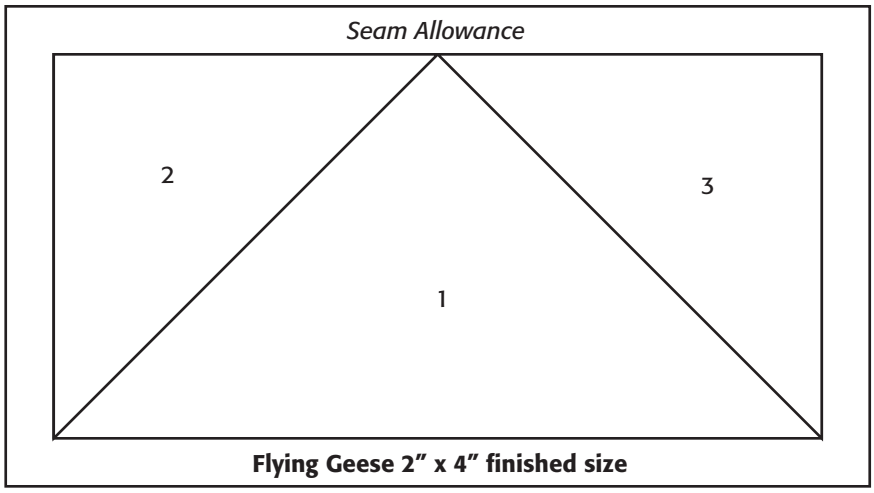

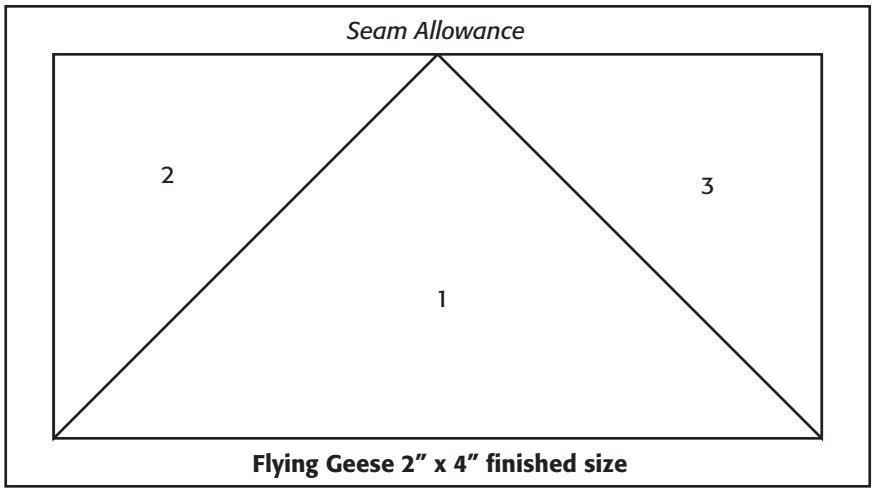

Patterns are the reverse of the finished block.

Pattern should measure 4½" across including seam allowances.

This line should measure 2". If it does not, check the printer settings to make sure there is no page scaling—print the page at 100% or actual size.

Copyright © 2012 Creative Crafts Group, LLC. All rights reserved.

Visit our website
quiltmaker.com
Subscribe to Quiltmaker magazine
Subscribe to Quilty News

The Quiltmaker Blog
quiltmaker.com/quiltypleasures

Kits, Digital Issues, Books
shopquiltmaker.com

Facebook
facebook.com/QuiltmakerMag

Quiltmaker
The Quilts You Want to Make—We Show You How

Flying Geese Foundations

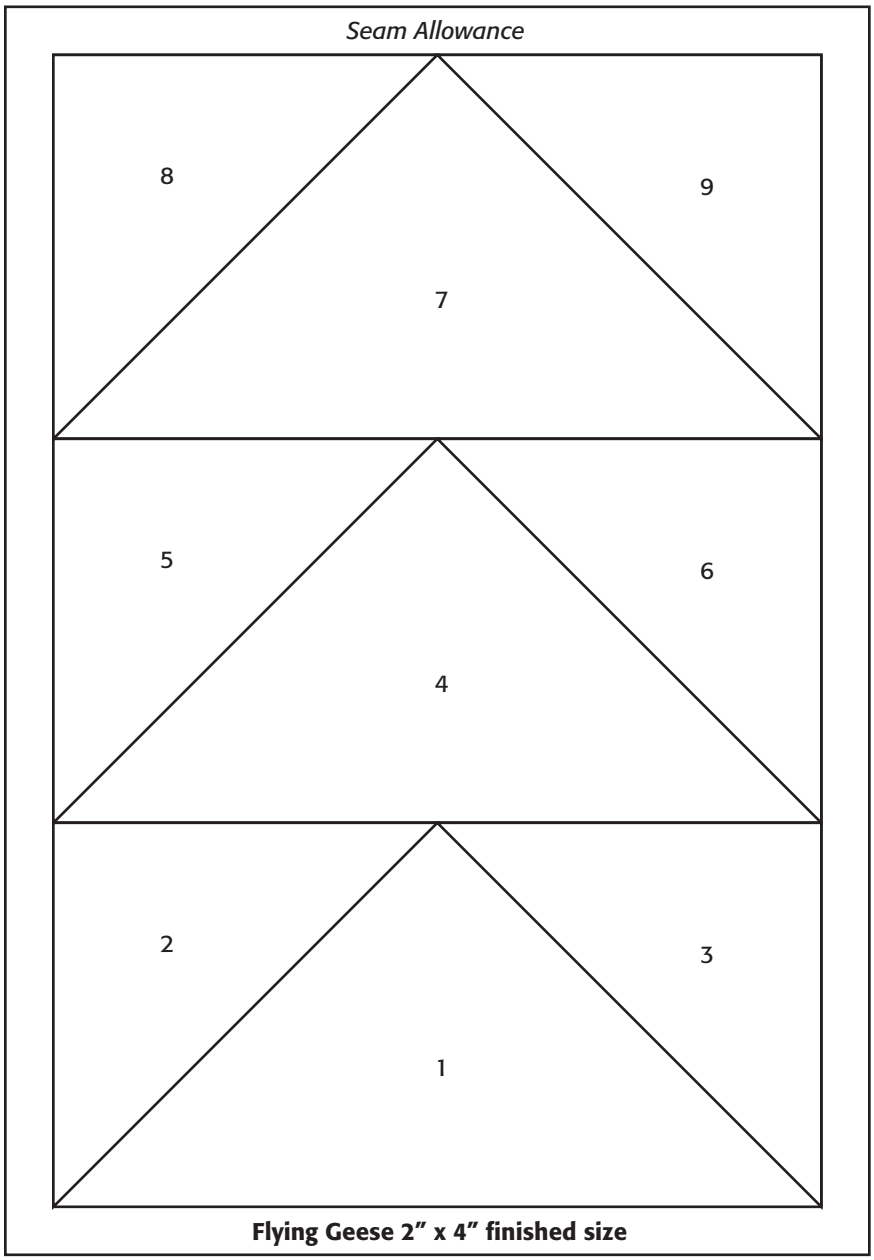

Patterns are the reverse of the finished block.

Pattern should measure 4½" across including seam allowances.

This line should measure 2".
If it does not, check the printer settings to make sure there is no page scaling—print the page at 100% or actual size.

Copyright © 2012 Creative Crafts Group, LLC.
All rights reserved.

Visit our website
quiltmaker.com
Subscribe to Quiltmaker magazine
Subscribe to Quilty News

The Quiltmaker Blog
quiltmaker.com/quiltypleasures

Kits, Digital Issues, Books
shopquiltmaker.com

Facebook
facebook.com/QuiltmakerMag

Quiltmaker
The Quilts You Want to Make—We Show You How

Flying Geese Foundations

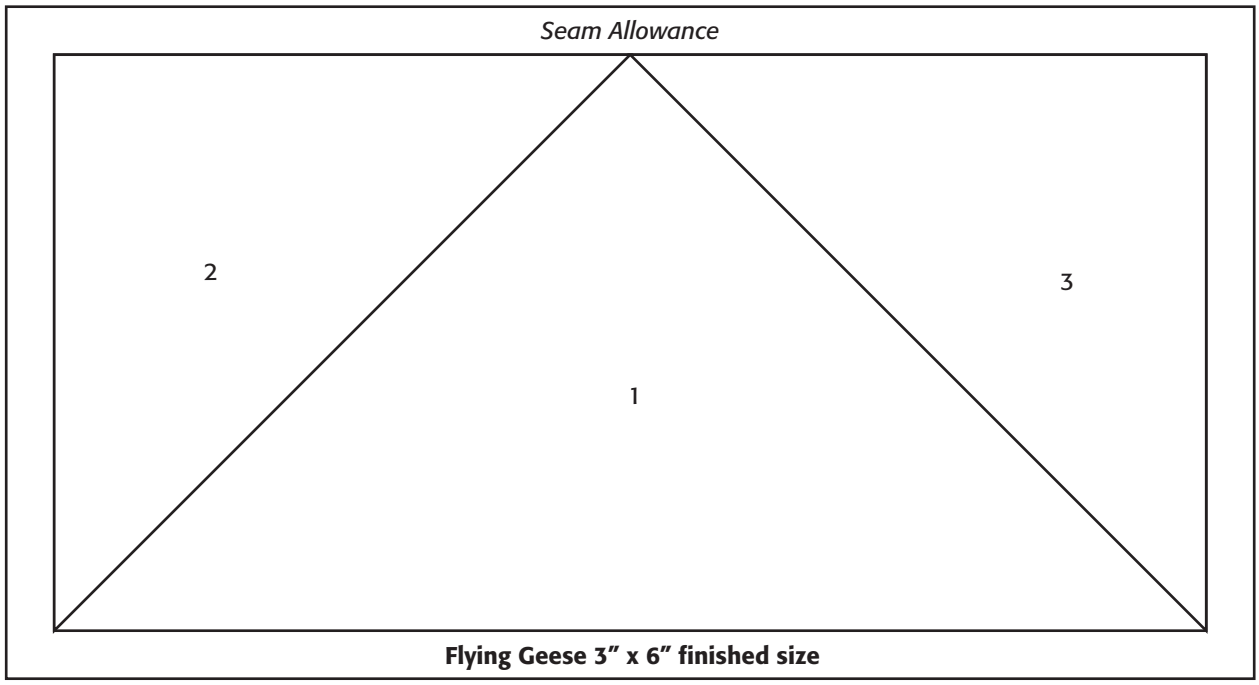

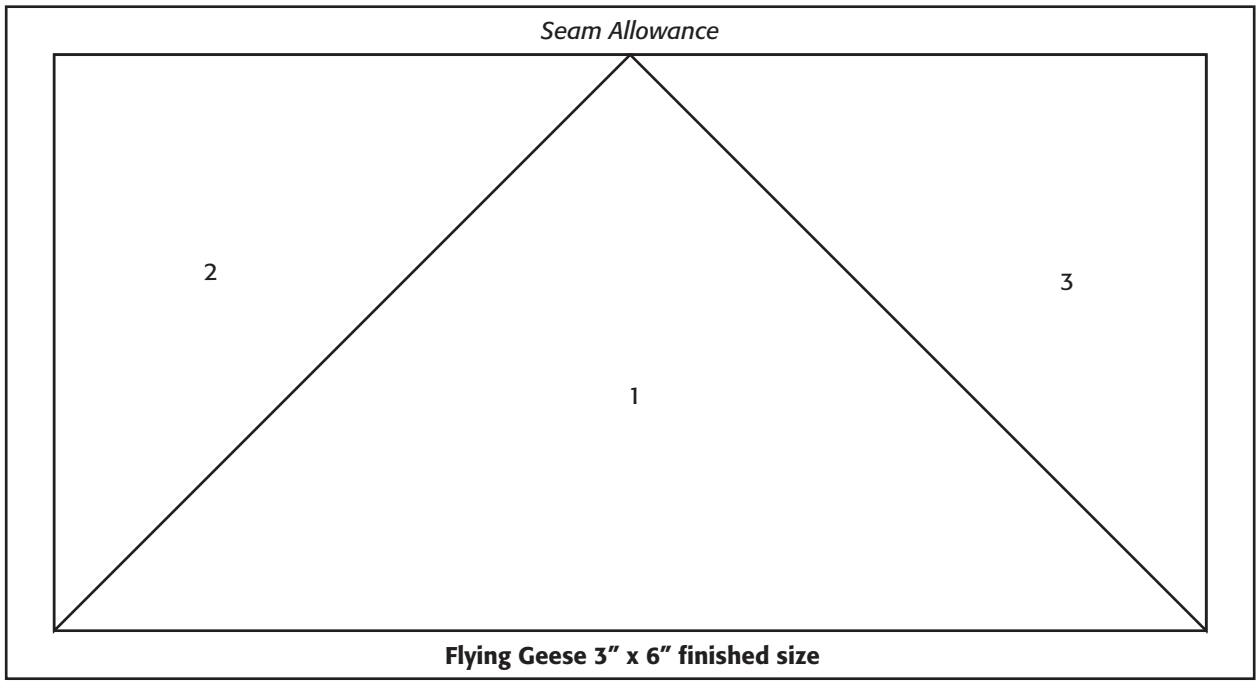

Patterns are the reverse of the finished block.

Pattern should measure 6½" across including seam allowances.

This line should measure 2".
If it does not, check the printer settings to make sure there is no page scaling—print the page at 100% or actual size.

Copyright © 2012 Creative Crafts Group, LLC.
All rights reserved.

Visit our website	The Quiltmaker Blog	Kits, Digital Issues, Books	Facebook
quiltmaker.com Subscribe to Quiltmaker magazine Subscribe to Quilty News	**quiltmaker.com/ quiltypleasures**	**shopquiltmaker.com**	**facebook.com/ QuiltmakerMag**

Quiltmaker
The Quilts You Want to Make—We Show You How

Flying Geese Foundations

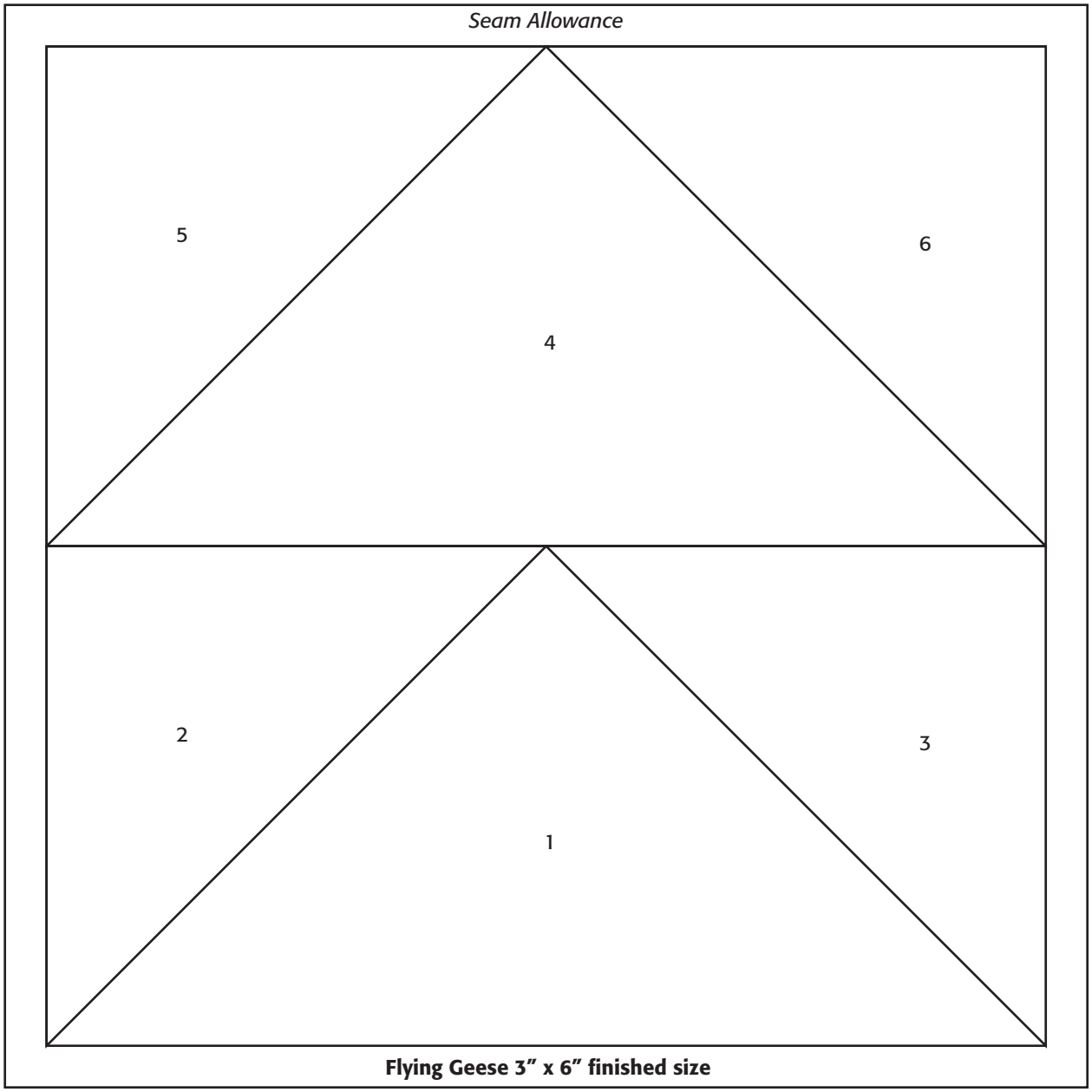

Patterns are the reverse of the finished block.

Pattern should measure 6½" across including seam allowances.

This line should measure 2".
If it does not, check the printer settings to make sure there is no page scaling—print the page at 100% or actual size.

Copyright © 2012 Creative Crafts Group, LLC.
All rights reserved.

Visit our website
quiltmaker.com
Subscribe to Quiltmaker magazine
Subscribe to Quilty News

The Quiltmaker Blog
quiltmaker.com/quiltypleasures

Kits, Digital Issues, Books
shopquiltmaker.com

Facebook
facebook.com/QuiltmakerMag

Quiltmaker
The Quilts You Want to Make—We Show You How

Flying Geese Foundations

Patterns are the reverse of the finished block.

Pattern should measure 8½" across including seam allowances.

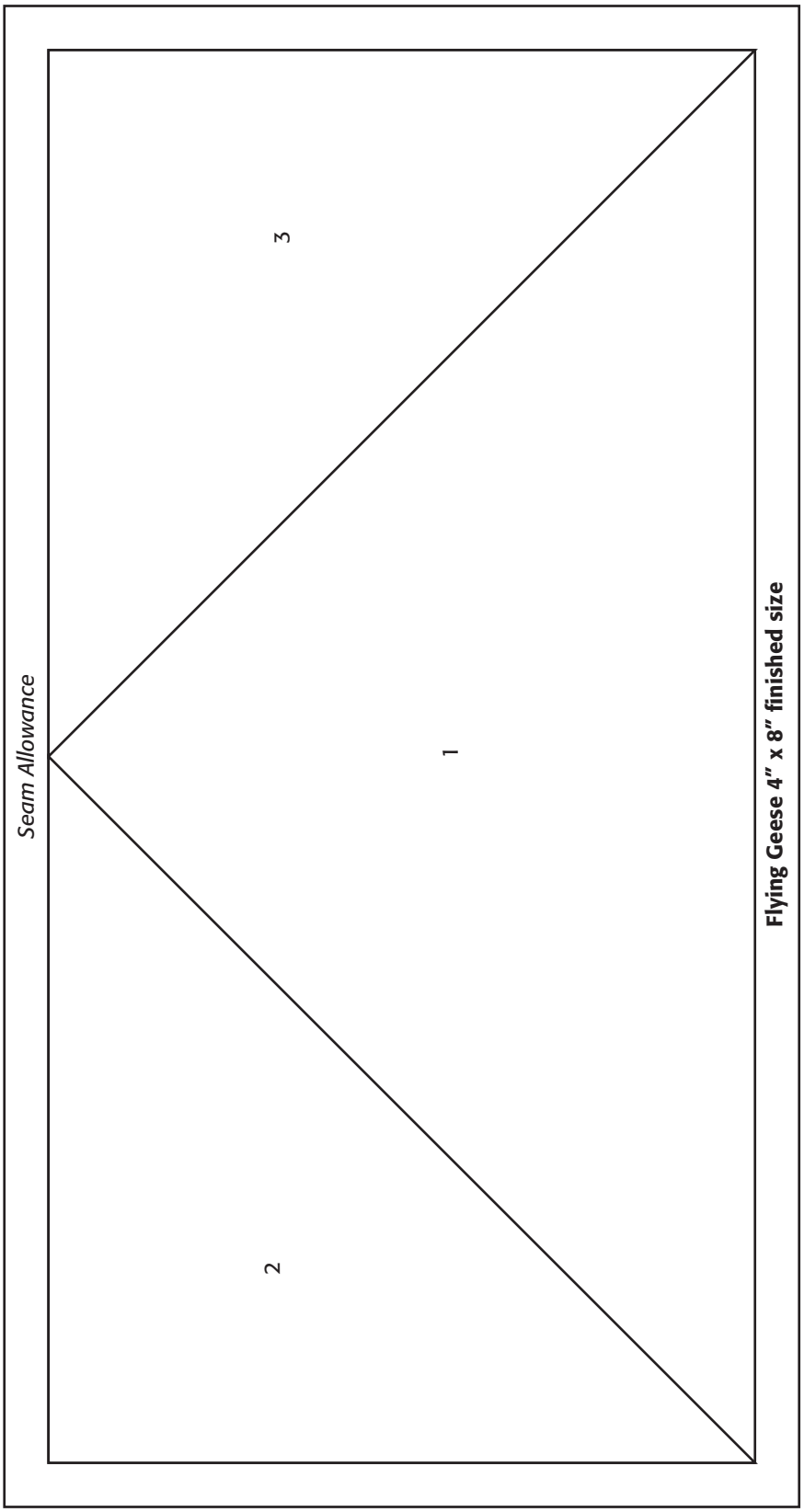

This line should measure 2".
If it does not, check the printer settings to make sure there is no page scaling—print the page at 100% or actual size.

Copyright © 2012 Creative Crafts Group, LLC.
All rights reserved.

Visit our website
quiltmaker.com
Subscribe to Quiltmaker magazine
Subscribe to Quilty News

The Quiltmaker Blog
quiltmaker.com/quiltypleasures

Kits, Digital Issues, Books
shopquiltmaker.com

Facebook
facebook.com/QuiltmakerMag